### In-line Deflagration Flame Arresters



Protecting People, Property and our Planet.

# With Replaceable Element for Explosion Groups IIA1, IIA, IIB1, IIB2 & IIB3

The Elmac Technologies® LEB Series of In-line Deflagration Flame Arresters are designed to prevent the propagation of flames in piping systems. By locating the flame arrester in close proximity to the potential source of ignition, any flame or explosion is confined to the immediate area. LEB flame arresters have high pressure, high temperature and short-time burn designs.



### Principle of Operation

For a deflagration with no stabilised flame, the combustion products are cooled at the element surface by heat dissipation, preventing continuation of the combustion process through the flame arrester and into the protected piping system. In the event that a flame stabilises on the flame arrester element, a sudden increase in temperature can be detected by a control/monitoring system and secondary protection measures activated to stop the flow of the flammable mixture.

### **Explosion Groups**

Elmac LEB Series Flame Arresters are ATEX certified for Explosion Groups IIA1, IIA, IIB1, IIB2 & IIB3.

### Standards Compliance

Elmac Technologies® Flame Arresters have been type-tested to EN ISO 16852 and certified according to ATEX Directive 2014/34/EU.









### Elmac Expertise

Elmac Technologies® has been manufacturing protection equipment since 1948 and brings enhanced levels of flame and explosion protection to a diverse range of applications.

Elmac offers considerable technical leadership and, using test facilities along with Computational Fluid Dynamics (CFD) capabilities, employs research teams renowned for developing solutions for the most challenging of industrial applications.

#### Features and Benefits

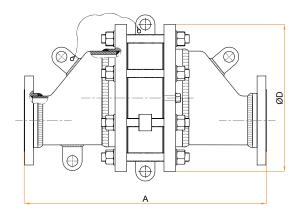
The LEB Series Flame Arresters incorporate crimpedribbon technology in the flame arrester element, the metal matrix of which has been optimised to ensure industryleading flow vs pressure drop characteristics.

- Exceptional flow capacities with minimal pressure drop
- Short-time burn rated for early warning of stabilised burning events

- · Bi-directional, eccentric design
- Extended upper operating pressure and temperature limits
- Easy-clean, replaceable, crimped-ribbon elements
- Unique element design is less susceptible to fouling/clogging
- Sizes and materials to suit a wide range of applications
- End connections include flanged or threaded options

### In-line Flame Arresters

### General Arrangement:



Eccentric Design

### **Dimensions**

DN (mm)	15	20	25	32	40	50	65	80	100	125	150	200	250	300
A (mm)	317	317	337	337	317	323	401	413	457	591	577	903	1221	1239
ØD (mm)	229	229	229	229	229	229	254	279	343	483	483	597	698	813
Approx Wt (kg)	21	22	22	23	22	24	31	40	63	119	122	215	310	416

 $<sup>^{\</sup>star}\text{End-Cap models are available with larger flame arrester elements for enhanced flow capabilities.}$ 

### **Variations**

Feature	Standard Fitting	Options*
Flame Arrester Housing Materials	Carbon or Stainless Steel	Low Temperature Carbon Steel, Duplex Steel, Hastelloy
Element Material	Stainless Steel	Hastelloy
Connections	ANSI 150 Flange	PN16 Flange, Female BSP/NPT, Male BSP/NPT
Flame Arrester Finish	Painted (Carbon Steel Arresters)	Offshore Paint, PTFE Coated, Others on Request

<sup>\*</sup>Depending on flame arrester size.

### **Operating Conditions**

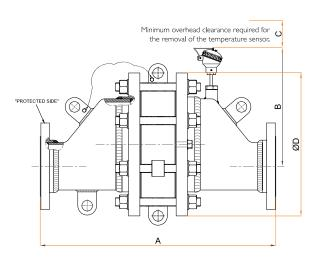
Model	Max Operating Pressure bar(a)	Max Operating Temperature (°C)	Short-Time-Burn
1500	1.10	+60	Yes
LEB Series	1.50	+60	Yes

### LEB Flame Arrester Flow Curves

Pressure drop performance varies according to a particular flame arrester configuration. Further information is available on request from the Elmac Customer Support team.

### **Short-time Burn In-line Flame Arresters**

### General Arrangement:



Eccentric Design

### **Dimensions**

DN (mm)	15	20	25	32	40	50	65	80	100	125	150	200	250	300
A (mm)	317	317	337	337	317	323	401	413	457	591	577	903	1221	1239
B max (mm)	285	285	285	285	285	285	300	315	340	400	400	435	485	535
C min (mm)	75	75	75	75	75	75	75	75	75	135	135	135	195	195
ØD (mm)	229	229	229	229	229	229	254	279	343	483	483	597	698	813
Approx Wt (kg)	22	23	23	24	23	25	32	41	64	120	123	216	311	417

<sup>\*</sup>Dimensions presented above are for 1.10bara operating pressure models.

### **Variations**

T GITT G CT G T T G		
Feature	Standard Fitting	Options*
Arrester Housing Materials	Carbon or Stainless Steel	Low Temperature Carbon Steel, Duplex Steel, Hastelloy
Element Material	Stainless Steel	Hastelloy
Connections	ANSI 150 Flange	PN16 Flange, Female BSP/NPT, Male BSP/NPT
Arrester Finish	Painted (Carbon Steel Arresters)	Offshore Paint, PTFE Coated, Others on Request
Sensor	Installed on 'un-protected side' of element+	Installed on both sides of the flam arrester element

<sup>\*</sup>Depending on flame arrester size

### **Operating Conditions**

Model	Max Operating Pressure (bara)	Max Operating Temperature (°C)	Short-Time-Burn	
LEB Series	1.10	+60	Yes	
FFD Selles	1.50	+60	Yes	

### LEB Short-time Burn Flame Arrester Flow Curves

 $LEB\ Short-time\ Burn\ Flame\ Arresters\ are\ equipped\ with\ a\ temperature\ sensor\ allowing\ continuous\ monitoring\ of\ the\ element's\ surface\ temperature.$ 

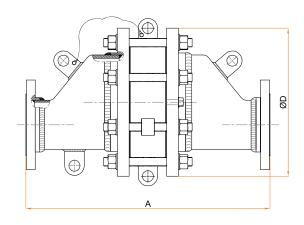
Pressure drop performance varies according to a particular flame arrester configuration. Further information is available on request from the Elmac Customer Support team.

 $<sup>^{\</sup>star}\text{C}$ : Minimum overhead clearance required for the removal of the temperature sensor.

<sup>\*</sup>End-Cap models are available with larger elements for enhanced flow capabilities.

### High Temperature In-line Flame Arresters

### General Arrangement:



Eccentric Design

#### **Dimensions**

DN (mm)	15	20	25	32	40	50	65	80	100	125	150	200	250	300
A(mm)	327	327	347	347	327	333	411	423	467	601	587	913	1231	1249
ØD(mm)	229	229	229	229	229	229	254	279	343	483	483	597	698	813
Approx Wt (kg)	21	22	22	23	22	24	32	42	66	122	125	221	318	427

 $<sup>{}^{\</sup>star}\text{End-Cap models are available with larger elements for enhanced flow capabilities}.$ 

#### **Variations**

Feature	Standard Fitting	Options*
Arrester Housing Materials	Carbon or Stainless Steel	Low Temperature Carbon Steel, Duplex Steel, Hastelloy
Element Material	Stainless Steel	Hastelloy
Connections	ANSI 150 Flange	PN16 Flange, Female BSP/NPT, Male BSP/NPT
Arrester Finish	Painted (Carbon Steel Arresters)	Offshore Paint, PTFE Coated, Others on Request

<sup>\*</sup>Depending on arrester size.

### **Operating Conditions**

Model	Max Operating Pressure (bara)	Max Operating Temperature (°C)	Short-Time-Burn
LEB Series	1.45	+160	Contact Elmac for

### LEB High Temperature Flame Arrester Flow Curves

Pressure drop performance varies according to a particular arrester configuration. Further information is available on request from the Elmac Customer Support team.

### **Customer Support**

Tel: +44 (0) 1352 717 555 Email: sales@elmactech.com Fax: +44 (0) 1352 717 642

Coast Road, Greenfield, Flintshire, CH8 9DP United Kingdom



Protecting People, Property and our Planet.