# **LEA** Series In-line Deflagration Flame Arresters




Protecting People, Property and our Planet.

# With Replaceable Element for **Explosion Groups IIA1 & IIA**

elmactechnologies.com

The Elmac Technologies® LEA Series of In-line Deflagration Flame Arresters are designed to prevent the propagation of flames in piping systems. By locating the arrester in close proximity to the potential source of ignition, any flame or explosion is confined to the immediate area. LEA Flame Arrester models include high pressure, high temperature and short-time burn.



# Principle of Operation

For a deflagration with no stabilised flame, the combustion products are cooled at the element surface by heat dissipation, preventing continuation of the combustion process through the flame arrester and into the protected line. In the event that a flame stabilises on the flame arrester element, a sudden increase in temperature can be detected by a control/monitoring system and secondary protection measures are activated to stop the flow of the flammable mixture.

# **Explosion Groups**

Elmac LEA Series Flame Arresters are ATEX certified for Explosion Groups IIA1 and IIA.

## Standards Compliance

Elmac Technologies® Flame Arresters have been typetested to EN ISO 16852 and certified according to ATEX Directive 2014/34/EU.



# **Elmac Expertise**

Elmac Technologies<sup>®</sup> has been manufacturing protection equipment since 1948 and brings enhanced levels of flame and explosion protection to a diverse range of applications.

Elmac offers considerable technical leadership and, utilising a range of testing facilities along with Computational Fluid Dynamics (CFD) studies, employs research teams renowned for developing solutions for the most challenging of industrial applications.

# **Features and Benefits**

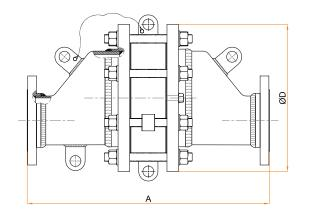
The LEA Series incorporates crimped-ribbon technology in the flame arresting element, the metal matrix of which has been optimised to ensure industry-leading flow vs pressure drop characteristics.

- Exceptional flow capacities with minimal pressure drop
- · Short-time burn rated for early warning of stabilised burning events
- · Eccentric design prevents the collection of condensate

- Eccentric design, bi-directional
- Extended operating pressure and temperature
- Easy-clean, replaceable, crimped-ribbon elements
- Unique element design is less susceptible to fouling/ clogging
- Sizes and materials to suit a wide range of applications
- End connections include flanged or threaded options

# LEA Series In-line Flame Arresters

# General Arrangement:



Eccentric Design

### Dimensions

DN (mm)	15	20	25	32	40	50	65	80	100	125	150	200	250	300
A (mm)	317	317	337	337	317	323	401	413	457	591	577	903	1221	1239
ØD (mm)	229	229	229	229	229	229	254	279	343	483	483	597	698	813
Approx Wt (kg)	21	22	22	23	22	24	31	40	63	119	122	215	310	416

\*Dish-End models are available with larger elements for enhanced flow capabilities. Dimensions presented above are for 1.2 bara operating pressure models.

End-Cap models are available with larger elements for enhanced flow capabilities.

#### Variations

Features	Standard Fitting	Options
Arrester Housing Materials	Carbon or Stainless Steel	Low Temperature Carbon Steel, Duplex Steel, Hastelloy
Element Material	Stainless Steel	Hastelloy
Connections	ANSI 150 Flange	PN16 Flange, Female BSP/NPT, Male BSP/NPT
Arrester Finish	Painted (Carbon Steel Arresters)	Offshore Paint, PTFE Coated, Others on Request

### **Operating Conditions**

Model	Max Operating Pressure (bara)	Max Operating Temperature (°C)
	1.20	+60
LEA Series	1.50	+60

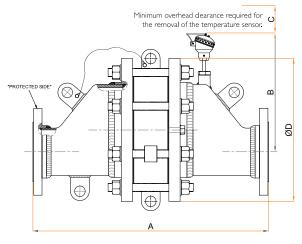
#### LEA Flame Arrester Flow Curves

Pressure drop performance varies according to a particular flame arrester configuration.

Further information is available on request from the Elmac Customer Support team.

# LEA Series Short-time Burn In-line Flame Arresters

### General Arrangement:



Eccentric Design

### Dimensions

DN (mm)	15	20	25	32	40	50	65	80	100	125	150	200	250	300
A (mm)	317	317	337	337	317	323	401	413	457	591	577	903	1221	1239
B max (mm)	285	285	285	285	285	285	300	315	340	400	400	435	485	535
C min (mm)	75	75	75	75	75	75	75	75	75	135	135	135	195	195
ØD (mm)	229	229	229	229	229	229	254	279	343	483	483	597	698	813
Approx Wt (kg)	22	23	23	24	23	25	32	41	64	120	123	216	311	417

Dish-End models are available with larger elements for enhanced flow capabilities. Dimensions presented above are for 1.2bara operating pressure models. C: Minimum overhead clearance required for the removal of the temperature sensor.

#### Variations

Features	Standard Fitting	Options*
Arrester Housing Materials	Carbon or Stainless Steel	Low Temperature Carbon Steel, Duplex Steel, Hastelloy
Element Material	Stainless Steel	Hastelloy
Connections	ANSI 150 Flange	PN16 Flange, Female BSP/NPT, Male BSP/NPT
Arrester Finish	Painted (Carbon Steel Arresters)	Offshore Paint, PTFE Coated, Others on Request
Sensor	Installed on 'un-protected side' of element+	Installed on 'un-protected' and 'protected' side of element $\!\#$

\* Depending on flame arrester size.

+ Protects one side.

# Protects both sides.

## **Operating Conditions**

Model	Max Operating Pressure (bara)	Max Operating Temperature (°C)	Short-Time Burn
LEA Short-time Burn	1.20	+60	Yes
Flame Arresters	1.50	+60	Yes

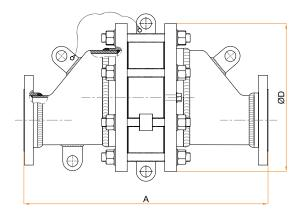
#### LEA Short-time Burn Flame Arresters

LEA Short-time Burn Flame Arresters are equipped with a sensor allowing continuous monitoring of the element's surface temperature. As such, they provide short time burn protection for up to 10 minutes, however a secondary protection measure must be implemented within 5 minutes of detection of a short-time burn event.

Further information is available on request from the Elmac Customer Support team.

# LEA Series High Temperature In-line Flame Arresters

### General Arrangement:



Eccentric Reducers

#### **Dimensions (Standard Reducers)**

DN (mm)	15	20	25	32	40	50	65	80	100	125	150	200	250	300
A (mm)	327	327	347	347	327	333	411	423	467	601	587	913	1231	1249
ØD (mm)	229	229	229	229	229	229	254	279	343	483	483	597	698	813
Approx Wt (kg)	21	22	22	23	22	24	32	42	66	122	125	221	318	427

\* Dish-End models are available with larger elements for enhanced flow capabilities.

#### Variations

Features	Standard Fitting	Options*
Arrester Housing Materials	Carbon or Stainless Steel	Low Temperature Carbon Steel, Duplex Steel, Hastelloy
Element Material	Stainless Steel	Hastelloy
Connections	ANSI 150 Flange	PN16 Flange, Female BSP/NPT, Male BSP/NPT
Arrester Finish	Painted (Carbon Steel Arresters)	Offshore Paint, PTFE Coated, Others on Request

\*Depending on flame arrester size.

#### **Operating Conditions**

Model	Max Operating Pressure (bara)	Max Operating Temperature (°C)
LEA High Temperature Flame Arresters	1.45	+160

# LEA High Temperature Flame Arrester Flow Curves

Pressure drop performance varies according to a particular arrester configuration. Further information is available on request from the Elmac Customer Support team.

# Customer Support

Tel: +44 (0) 1352 717 555 Email: sales@elmactech.com Fax: +44 (0) 1352 717 642 Coast Road, Greenfield, Flintshire, CH8 9DP United Kingdom



Protecting People, Property and our Planet.

All specifications are correct at time of print, are for guidance purposes only and subject to change without prior notice.